### Pre-amplified/3V Excitation/Absolute

## X3PM,X3AM Data sheet

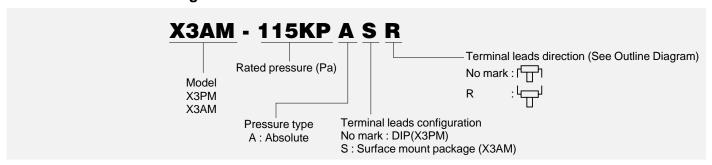
#### Features


- · 3V excitation, Battery operation available
- · Volt level output
- · On-chip amplification and temperature compensations
- · Pre-calibration of offset voltage and span

#### Applications

- · Industrial instrumentation
- · Medical device
- · Barometer, Altimeter
- · Altitude compensation

#### ■Part number for ordering





Measurable pressure range (kPa)	Part number for ordering				
15~115	X3PM-115KPA	X3PM-115KPAR	X3AM-115KPASR		

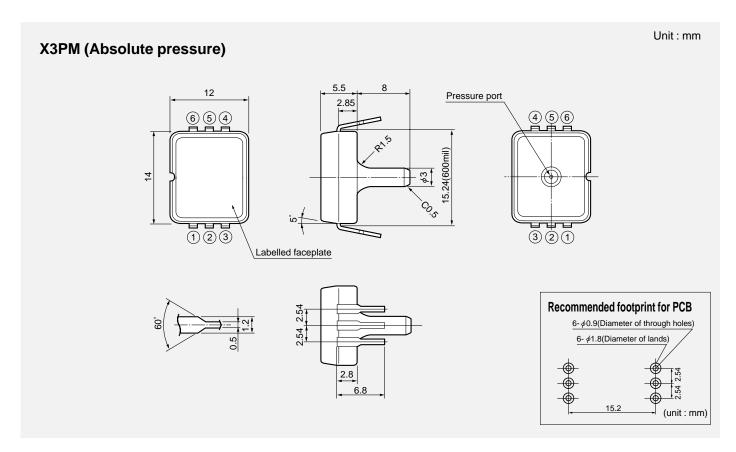
#### ■Specifications

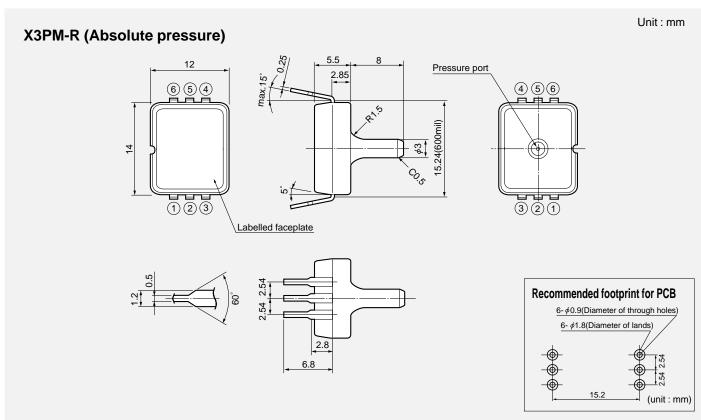
Model/Rated pressure	115KPA	Unit				
Recommended operating con	ditions	<u> </u>				
Pressure type	Absolute pressure	_				
Rated pressure	115	kPa-abs				
Measurable pressure range	15~115	kPa-abs				
Pressure media	Non-corrosive gas only	_				
Excitation voltage	3.0±0.15	VDC				
Absolute maximum rating		·				
Maximum load pressure	Twice of rated pressure	_				
Maximum excitation voltage	6	VDC				
Operating temperature	<b>−1</b> 0∼80	င				
Storage temperature	<b>−</b> 20 <i>∼</i> 100	င				
Operating humidity	30~80 (No dew condensation)	%RH				
Electric performances/characteristics (Excitation voltage Vcc=3.0V constant, Ambient temperature Ta=25°C)						
Current consumption	less than 6	mA				
Output impedance	less than 10	Ω				
Source current	less than 0.1	mA				
Sink current	less than 1	mA				
Mechanical response time	2 (For the reference)	msec				
Full scale span voltage	1.5	V				
Offset voltage ※	0.5±0.075	V				
Full scale span voltage 🔆	2.0±0.075	V				
Accuracy ※	±5.0	%FS/0~50°C				

Note; \* Excluding input voltage error.



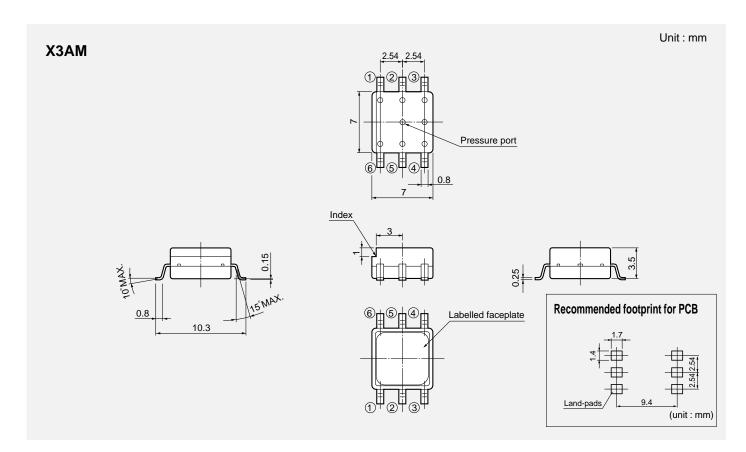
#### ■ Outline dimensions







#### Outline dimensions



#### ■ Transfer Function

Vout=Vs $\times$ (P $\times \alpha + \beta$ ) $\pm$ (Pressure Error $\times$ Temperature Error Multiplier $\times \alpha \times$  Vs)

%Vs=3.0volts Notes; The output voltage (Vout) is no perfect ratiometric with the power supply voltage.

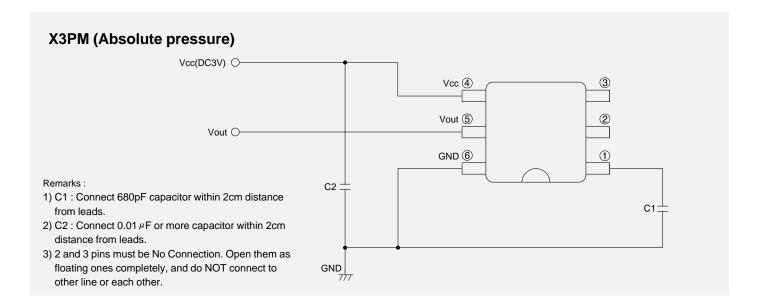
%P=Input Pressure(kPa)

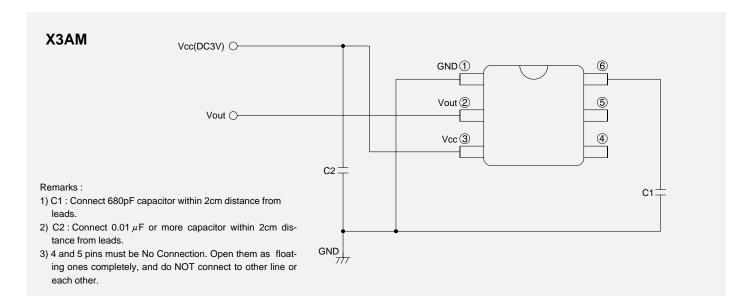
Model	pressure range	α	β	Pressure Error(kPa)
050KPG(D)	0∼50kPa	0.01	0.1667	2.5
100KPG(D)	0~100kPa	0.005	0.1667	5.0
100KPGV	0∼-100kPa	-0.005	0.1667	5.0
100KPGW(DW)	-0~+100kPa	0.0025	0.4667	10.0
200KPG(D)	0~200kPa	0.0025	0.1667	10.0
001MPGW(D)	0∼1MPa	0.0025	0.1667	50.0
115KPA	15~115kPa.abs	0.005	0.09167	5.0

\*\*Temperature Error Multiplier=1



#### Connection diagram





Note; Please read instruction "Notes" before using the sensor. Fujikura reserves the right to change specifications without notice.

# Fujikura Ltd.

If you have any questions regarding technical issues or specifications, please contact us. Sensor Engineering Department 5-1 Kiba 1-chome, Koto-ku, Tokyo 135-8512, Japan Phone +81-(0)3-5606-1072 Fax. +81-(0)3-5606-1538

E-mail: sensor@fujikura.co.jp